

Assign a PF or CHITA

How to assign a Practice Facilitator (PF) or Clinical Health Information Technology Advisor (CHITA) to a Practice.

Overview:

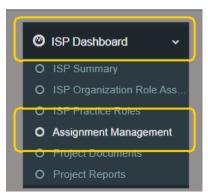
PTOs may need to update their PF and CHITA assignments in SPLIT. This can be completed by following the instructions below.

Instructions:

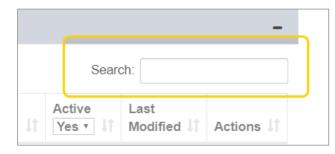
Navigate to the SPLIT Landing Page (<u>https://split.practiceinnovationco.org</u>) to login to SPLIT.

	SPLIT SHARED PRACTICE LEARNING AND IMPROVEMENT TOOL	
Practice Program	Importation Minist Experiment Practice Receiver Minist Experiment Minist Experiment Minist Experiment	Welcome to SPLIT Username Password
Submit Help Desk Ticket	SIM Collaborative Learning Session A significant benefit to participating in initiatives like ENSW and SIM is the opportunity to connect with clinicians and staff from across the state who are working towards similar goals.	Login
SPLIT Support Resources	0 0 0 0	Forgot Password Request SPLIT Access

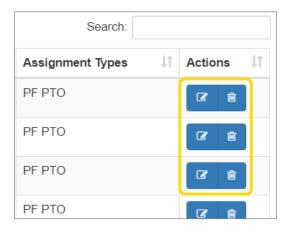
- 1) Select "(Project ISP, SIM, etc.) Dashboard" from the column on the left
- 2) Click on "Assignment Management"



3) Search practice name under either PF or CHITA Assignments



4) Click on the manage assignment tool () in the Actions column



- 5) Enter the required fields in this section
- 6) Click on "Update"

Edit Practice Facilitator(PF) Assignments			
Primary PF	Choose One 🔹]	
Alternate PF	Choose One •		
Assignment Date			
End Date			
	Active		
	Updat	e	